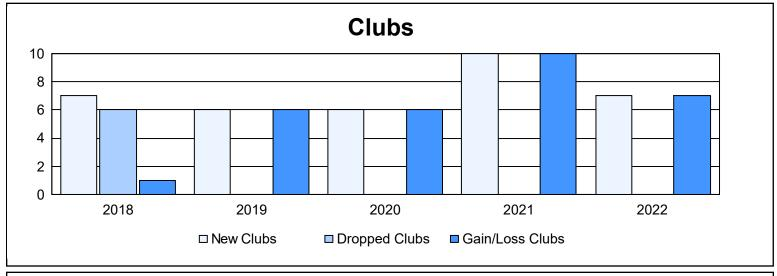
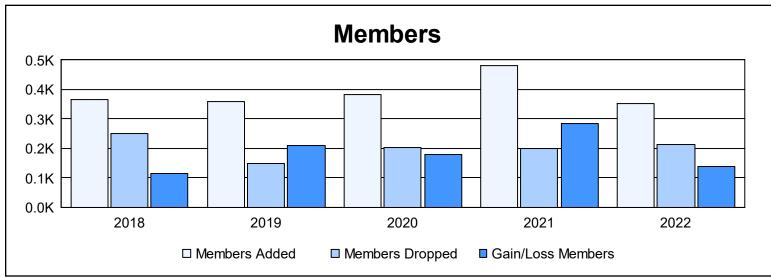
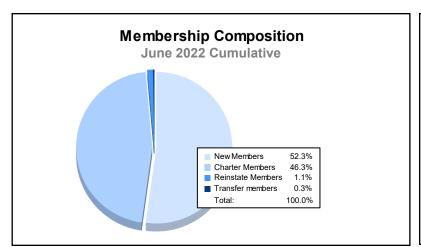
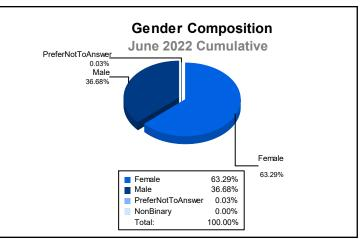
District E 4 As of June 2022 Cumulative

| Year | New Clubs | Dropped Clubs | Gain/ Loss Clubs | New Members | Charter Members | Reinstate Members | Transfer Members | Total Member Added | Total Members Dropped | Gain/ Loss Members |
|-----------|--------------|------------------|------------------------|----------------|--------------------|----------------------|---------------------|--------------------------|-----------------------------|--------------------------|
| 2017-2018 | 7 | 6 | 1 | 155 | 206 | 1 | 4 | 366 | 252 | 114 |
| 2018-2019 | 6 | 0 | 6 | 203 | 150 | 2 | 3 | 358 | 149 | 209 |
| 2019-2020 | 6 | 0 | 6 | 242 | 127 | 5 | 9 | 383 | 204 | 179 |
| 2020-2021 | 10 | 0 | 10 | 243 | 218 | 19 | 2 | 482 | 199 | 283 |
| 2021-2022 | 7 | 0 | 7 | 184 | 163 | 4 | 1 | 352 | 212 | 140 |
| Average | 7 | 1 | 6 | 205 | 173 | 6 | 4 | 388 | 203 | 185 |









MBR0065 Page 2 of 2 3/8/2023 9:26:50AM